UNITED STATES
PATENT AND TRADEMARK OFFICE

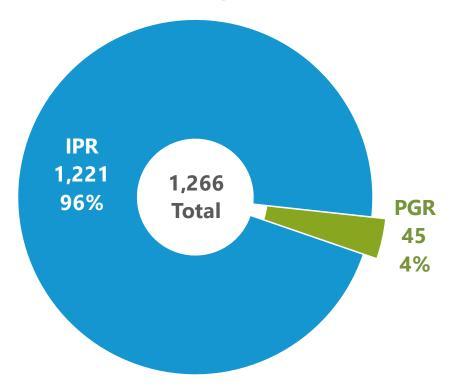


PTAB Trial Statistics August 2022 IPR, PGR

Patent Trial and Appeal Board

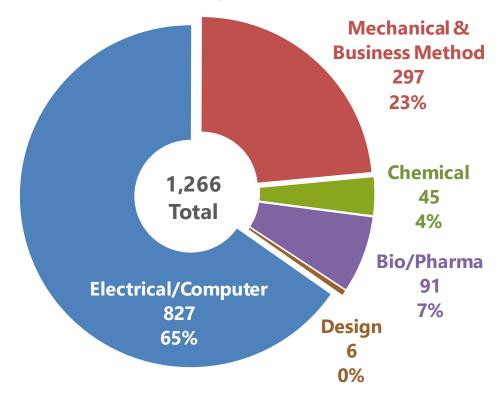


Petitions filed by trial type (FY22 through August: Oct. 1, 2021 to Aug. 31, 2022)






Petitions filed by technology (FY22 through August: Oct. 1, 2021 to Aug. 31, 2022)





Petitions filed by month

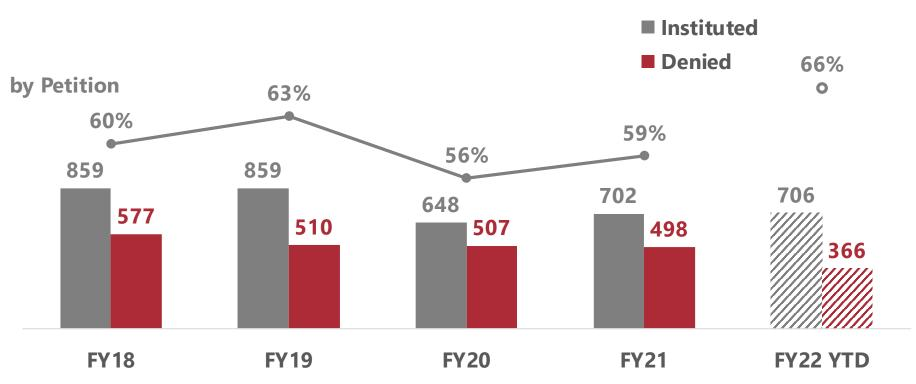
(Aug. 2022 and Previous 12 Months: Aug. 1, 2021 to Aug. 31, 2022)





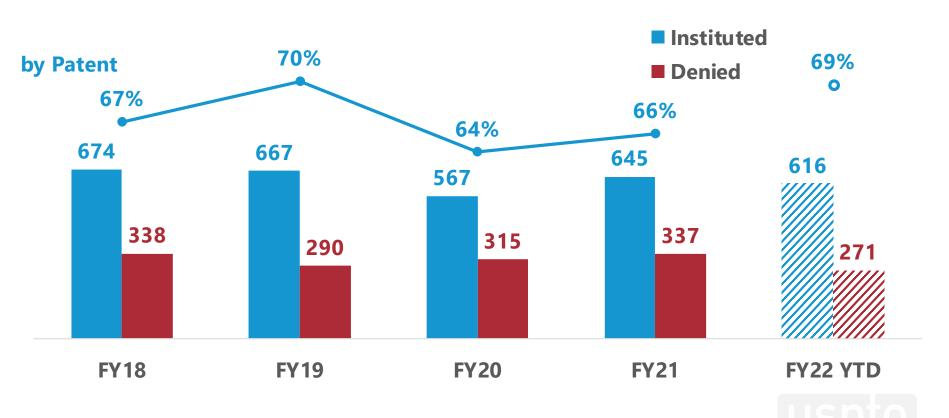


Institution rates by petition (FY18 to FY22 through August: Oct. 1, 2017 to Aug. 31, 2022)

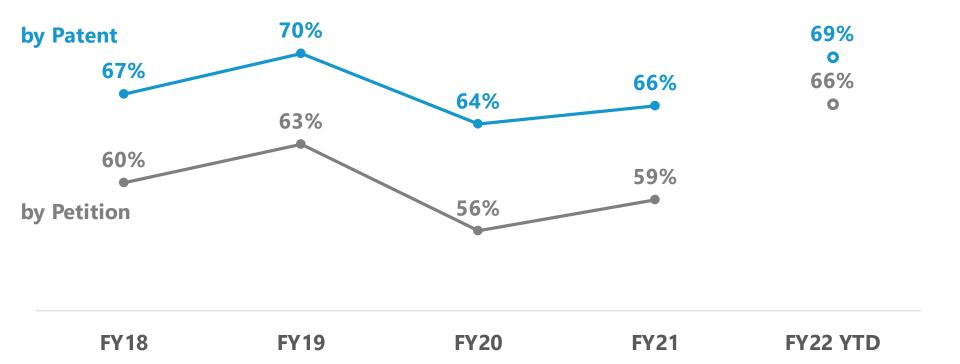




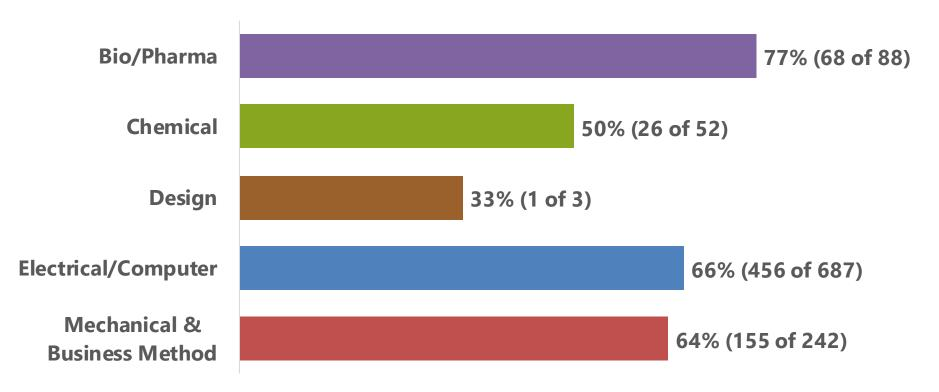
Institution rates by patent (FY18 to FY22 through August: Oct. 1, 2017 to Aug. 31, 2022)



Institution rates by patent and by petition (FY18 to FY22 through August: Oct. 1, 2017 to Aug. 31, 2022)



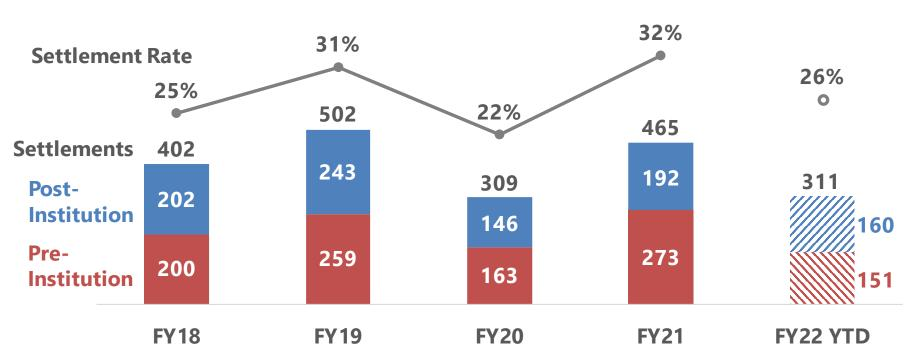
Institution rates by technology (FY22 through August: Oct. 1, 2021 to Aug. 31, 2022)



Institution rate for each technology is calculated by dividing petitions instituted by decisions on institution (i.e., petitions instituted plus petitions denied). The outcomes of decisions on institution responsive to requests for rehearing are excluded.



Settlements (FY18 to FY22 through August: Oct. 1, 2017 to Aug. 31, 2022)



Settlement rate is calculated by dividing total settlements by concluded proceedings in each fiscal year (i.e., denied institution, settled, dismissed, requested adverse judgment, and final written decision), excluding joined cases.



